R82°











A standing frame to increase quality of life nappiness



The Toucan standing frame appears with soft curves and smart colours. It is designed to support the user in the upright position.

The distance between the left and the right part of the frame allows almost any wheelchair to go in between. A good feature for transfer from wheelchairs ect. into the Toucan.

all children are alike which is why we recommend to use the measuring chart to find the correct size











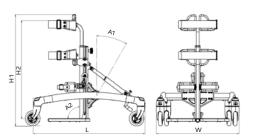




Measurements			
	Size 1 cm (inch)	Size 2 cm (inch)	Size 3 cm (inch)
Length (L)	75 (291/4")	88 (341/4")	88 (34 ¹ / ₄ ")
Width (W)	56 (21³/4")	63 (24½")	63 (24 ¹ / ₂ ")
Total height (H1)	67-87 (261/4-34")	72-101 (28-391/2")	97-123 (37 ³ /4-48")
Height from foot/chest (H2)	34-70 (131/4-271/4")	54-90 (21-35")	74-110 (29-43")
From floor to foot plate	6 (2 ¹ / ₂ ")	6 (21/2")	6 (2½")
Angle of the centre bar (A1)	0 to +30°	0 to +30°	0 to +30°
Angle of the foot plate (A2)	+15° to -10°	+15° to -10°	+15° to -10°
Weight	7,5 kg (16,5 lb)	8,5 kg (19 lb)	9 kg (20 lb)
Max. load/user weight	30 kg (66 lb)	40 kg (88 lb)	50 kg (110 lb)













The Toucan standing frame appears with soft curves and smart colours. It is designed to support the user in the upright position.

The distance between the left and the right part of the frame allows almost any wheelchair to go in between. A good feature for transfer from wheelchairs etc. into the Toucan.

The Toucan is available in 5 sizes and suitable for children/teenagers from the age of aprox. 1-18 years. We recommend to use the measuring chart below to find the correct size.





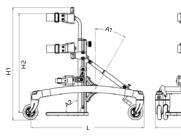


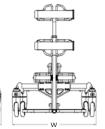
















Measurements					
	Size 1 cm (inch)	Size 2 cm (inch)	Size 3 cm (inch)	Size 4 cm (inch)	Size 5 cm (inch)
Length (L)	75 (29 ¹ / ₄ ")	88 (34 ¹ / ₄ ")	88 (34 ¹ / ₄ ")	111 (43 ¹ / ₄ ")	111 (43 ¹ / ₄ ")
Width (W)	56 (21 ³ / ₄ ")	63 (24 ¹ / ₂ ")	63 (24 ¹ / ₂ ")	70 (27 ¹ / ₄ ")	70 (271/4")
Total height (H1)	67-87 (26 ¹ / ₄ -34")	72-101 (28-39 ¹ / ₂ ")	97-123 (373/4-48")	104-134 (401/2-521/4")	124-154 (481/4-60")
Height from foot/chest (H2)	34-70 (131/4-271/4")	54-90 (21-35")	74-110 (29-43")	91-121 (351/2-471/4")	111-141 (431/4-55")
From floor to foot plate	6 (2 ¹ / ₂ ")	6 (2 ¹ / ₂ ")	6 (2 ¹ / ₂ ")	6 (2 ¹ / ₂ ")	6 (2 ¹ / ₂ ")
Angle of the centre bar (A1)	0 to +30°	0 to +30°	0 to +30°	0 to +20°	0 to +20°
Angle of the foot plate (A2)	+15° to -10°	+15° to -10°	+15° to -10°	+15° to -10°	+15° to -10°
Weight	7,5 kg (16,5 lb)	8,5 kg (19 lb)	9 kg (20 lb)	10 ¹ / ₂ kg (23 lb)	10 ³ / ₄ kg (24 lb)
Max. load/user weight	30 kg (66 lb)	40 kg (88 lb)	50 kg (110 lb)	60 kg (132 lb)	70 kg (154 lb)

R82 A/S

Parallelvej 3 8751 Gedved Denmark Tel +45 79 68 58 88 Fax +45 75 66 51 92 E-mail: r82@r82.com Web: www.r82.com

R82 UK Ltd.

Unit D4A Coombswood Business Park East Coombswood Way, Halesowen West Midlands B62 8BH Great Britain Tel 0121 561 2222 Fax 0121 559 5437 E-mail: info@r82.com Web: www.r82.com